

IMPEX STONE

PERSONALIZE YOUR WALL!

Wall designs are becoming essential, both in renovation and for new constructions, not counting commercial applications. They bring warmth, distinction and nobility while providing a personalized decor.


At Impex, you'll find the latest trends and classics for all your wallcovering needs.


Whether for alternative masonry, concrete products, wood sidings, bricks, glued stones or metal, you will find easy to install products that will embellish both the interior and exterior.

| CONTACT INFORMATION | | | | | | | | | | |
|---------------------|---------------------------|---|--|--|--|--|--|--|--|--|
| | | | | | | | | | | |
| CUSTOMER SERVICE | Toll free: 1-877-973-1732 | Email: info@impexstones.com Website: www.impexstones.com | | | | | | | | |

0







IMPEX | www.impexstones.com

BRICK VENEER

11

The Bla



AVALANCHE



5


IMPEX | www.impexstones.com

KINGSTON














IMPEX | www.impexstones.com

CHELSEA















14




15

IMPEX | www.impexstones.com




* a

SAVOY



17

IMPEX | www.impexstones.com




TORNADO


STONE VENEER

IMPEX | www.impexstones.com

m WHITE RIDGE **BEIGE RIDGE**


STONE VENEER




















WOOD SIDINGS



WOOD SIDINGS


IMPEX | www.impexstones.com







ALTERNATIVE MASONRY







ALTERNATIVE MASONRY









ALTERNATIVE MASONRY





NATURAL STONE COLOR VARIATION

Natural Stone is a beautiful and unique product of nature, which is characterized by distinctive variations in tone and color. These natural variations in color and grain are not flaws, but are a part of the natural beauty and uniqueness of stone. These inherent variations should be expected and serve to enhance the natural beauty and endless charm.



WITH THE BOXES MIXED



CORNERS EXAMPLES

IMPEX | www.impexstones.com

BRICK VENEER COLLECTION



AFRICA



OLD MONTREAL

STONE VENEER COLLECTION



LONDON STONE VENEER COLLECTION



BEIGE RIDGE STONE VENEER COLLECTION

NATURAL STONES COLLECTION



BALTIC CONTEMPORARY COLLECTION MARBLE CORNER



MACKENZIE TRENDY COLLECTION 45 DEGREE CUT



RENAISSANCE MASONRY NATURAL STONE COLLECTION



BLACK QUARTZITE TRENDY COLLECTION



KENORA OUTDOOR COLLECTION



BUY PEACE OF MIND WITH **WITH LTC !**

LTC mortar adhesive have been specially designed for Impex products.

THE USE OF LTC MORTAR ADHESIVE GUARANTEES YOUR INSTALLATION IF IT HAS BEEN CARRIED OUT ACCORDING TO STANDARDS ESTABLISHED BY THE INDUSTRY.




Impex

C MORTAR ADHESIVE

Specialized adhesive cements for installing wall tiles or ceramic are not suitable for laying stone on the wall. The use of these specialized mortars could result in cracks in the products.







CONTEMPORARY COLLECTION

Baltic



Baltic 3D

IMPEX | www.impexstones.com




Palermo

Virginia

SPECIFICATIONS

| PRODUCTS | PER BOX | CORNERS/BOX | HEIGHT | LENGTH | THICKNESS | CORNERS | WEIGHT | ADHESIVE | | NOTES |
|-------------------|---|--|-------------------|---------|------------------|---|-----------------------------------|----------|-------------------|---|
| Baltic | 6 stones 5.8 sq.ft 0.54 m²/box | 6 corners 2 pieces = 1 corner 3.0 lin.ft (5.8 sq.ft)/box | 5 7/8" | 23 5/8" | 3/8" to 3/4" | 5 7/8" x 5 7/8" and 5 7/8" x 17 3/4" | 48 boxes/ skid ± 50 lbs/box | INT. | EXT. No | Follow manufacturer's instruction according to installation type. Guaranteed with Impex adhesive products. Warning: The use of a sealer will emphasize the veinings of the stone. Preliminary tests are recommended prior to using on porous decorative materials such as marble and other natural stones (prevent staining). Choose White LTC for marble stone. |
| Baltic 3D Tile | 8 stones 7.75 sq.ft 0.72 m²/box | No corner | | | 3/8" to 5/8" | No corner | | | | |
| Palermo | 9 stones 5.16 sq.ft 0.48 m²/box | 9 corners 2 pieces = 1 corner 4.5 lin.ft (5.16 sq.ft)/box | | 13 3/4" | 4" 3/8" to 3/4" | 5 7/8" x 5 7/8" and 5 7/8" x 7 7/8" | 70 boxes/ skid ± 30 lbs/box | | | |
| Virginia | 6 stones <i>(2x of each size)</i> 3,88 sq.ft 0.36 m²/box | No corner | 5 7/8" 4" & 2" | 23 5/8" | 1/2" and 3/4" | No corner | 72 boxes/ skid ± 25 lbs/box | | | |

Before installation, **always visit** the documentations section at **www.impexstones.com** for up-to-date installation guides. INT = Interior installation | EXT = Outdoor installation | LTC = LTC Mortar adhesive, white or grey | MB = Mason Bond 35







NATURAL STONES TRENDY COLLECTION

IMPEX | www.impexstones.com

B-Trend

Ice Grey



Cinderella










SPECIFICATIONS

| PRODUCTS | PER BOX | CORNERS/BOX | HEIGHT | LENGTH | THICKNESS | CORNERS | WEIGHT | ADH | ESIVE | NOTES |
|------------|---------------------------------------|---|--------|---------|--------------|--|-----------------------------------|------|-------------------|---|
| Alpine | 6 stones 5.8 sq.ft 0.54 m²/box | 6 corners 2 pieces = 1 corner 3.0 lin.ft (5.8 sq.ft)/box | 5 7/8" | 23 5/8" | | 5 7/8" x 5 7/8" and 5 7/8" x 17 3/4" | 28 boxes/ skid ± 43 lbs/box | | EXT. MB | |
| B-Trend | 7 stones 4.74 sq.ft 0.44 m²/box | No corner | 7 1/8" | 13 3/4" | | No corner | 60 boxes/ skid ± 40 lbs/box | | | Follow manufacturer's instruction according to installation type. |
| Cinderella | 7 stones 6.7 sq.ft 0.62 m²/box | 7 corners 2 pieces = 1 corner 3.5 lin.ft (6.7 sq.ft)/box | | | 3/8" to 3/4" | 5 7 101 | 48 boxes/ skid ± 60 lbs/box | INT. | EXT. No | Guaranteed with Impex adhesive products. |
| Ice Grey | 6 stones | 6 corners 2 pieces = 1 corner | 5 7/8" | 23 5/8" | | 5 7/8" x 5 7/8" and 5 7/8" x | 48 boxes/ skid ± 40 lbs/box | | | |
| Mont Blanc | 5.8 sq.ft 0.54 m²/box | 3.0 lin.ft (5.8 sq.ft)/box | | | | 17 3/4" | 28 boxes/ | | EXT. | |
| Steel | | (5.0 54.1 0) 007 | | | | | skid ± 40 lbs/box | | MB | |

Before installation, **always visit** the documentations section at **www.impexstones.com** for up-to-date installation guides. INT = Interior installation | EXT = Outoor installation | LTC = LTC Mortar adhesive, white or grey | MB = Mason Bond ***** = indoor and outdoor installation

37





NATURAL STONES TRENDY COLLECTION

IMPEX | www.impexstones.com



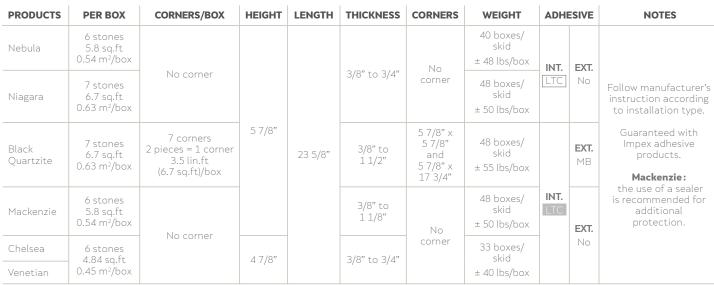
Black Quartzite



Chelsea



SPECIFICATIONS




Before installation, **always visit** the documentations section at **www.impexstones.com** for up-to-date installation guides. INT = Interior installation | EXT = Outoor installation | LTC = LTC Mortar adhesive, white or grey | MB = Mason Bond ***** = indoor and outdoor installation











NATURAL STONES CLASSICAL COLLECTION

IMPEX | www.impexstones.com

Diamond



Mediterranean









Volcano



SPECIFICATIONS

| PRODUCTS | PER BOX | CORNERS/BOX | HEIGHT | LENGTH | THICKNESS | CORNERS | WEIGHT | ADHI | ESIVE | NOTES |
|---------------|---------------------------------------|--|--------|---------|--------------|--|-----------------------------------|------|-------------------|---|
| Diamond | 7 stones 6.7 sq.ft 0.63 m²/box | 7 corners 2 pieces = 1 corner 3.5 lin.ft (6.7 sq.ft)/box | | 23 5/8" | 3/8" to 1/2" | 5 7/8" x 5 7/8" and 5 7/8" x 17 3/4" | 48 boxes/ skid ± 50 lbs/box | INT. | EXT. | |
| Groove | 8 stones 3.87 sq.ft 0.36 m²/box | No corner | | 11 7/8" | 3/8" to 3/4" | No corner | 60 boxes/ skid ± 30 lbs/box | LTC | No | Follow manufacturer's instruction according to installation type. Guaranteed with |
| Mediterranean | | | 5 7/8" | | 1/4" to 1" | | 48 boxes/ skid ± 50 lbs/box | | EXT. MB | Impex adhesive products. Volcano: If installed outdoor, use a sealer to delay |
| Tornado | 6 stones 5.8 sq.ft 0.54 m²/box | 6 corners 2 pieces = 1 corner 3.0 lin.ft (5.8 sq.ft)/box | | 23 5/8" | 3/8" to 3/4" | 5 7/8" x 5 7/8" and 5 7/8" x 17 3/4" | 64 boxes/ skid ± 45 lbs/box | INT. | EXT. No | oxidation of the stone. Tornado: the use of a sealer is recommended for additional protection. |
| Volcano | | | | | 5/0 10 5/4 | | 48 boxes/ skid ± 50 lbs/box | | EXT. MB | |

Before installation, **always visit** the documentations section at **www.impexstones.com** for up-to-date installation guides. INT = Interior installation | EXT = Outoor installation | LTC = LTC Mortar adhesive, white or grey | MB = Mason Bond ***** = indoor and outdoor installation

41



NATURAL STONES ECONOMICAL COLLECTION

IMPEX | www.impexstones.com



Sablon 💥



SPECIFICATIONS

| PRODUCTS | PER BOX | CORNERS/BOX | HEIGHT | LENGTH | THICKNESS | CORNERS | WEIGHT | ADHI | ESIVE | NOTES |
|----------|---------------------------------------|-------------|--------|----------|--------------|-----------|-----------------------------------|------|-------------------|--|
| Eclipse | 7 stones 6.78 sq.ft 0.63 m²/box | No | 5.7/07 | 22.5.40% | 2/011 - 2/41 | | 64 boxes/ skid ± 40 lbs/box | INT. | EXT. No | Follow manufacturer's instruction according to installation type. Guaranteed with Impex adhesive |
| Sablon | 8 stones 7.75 sq.ft 0.72 m²/box | corner | 5 7/8" | 23 5/8" | 3/8" to 3/4" | No corner | 48 boxes/ skid ± 50 lbs/box | LTC | EXT. MB | products. Eclipse: the use of a sealer is recommended for additional protection |

Before installation, **always visit** the documentations section at **www.impexstones.com** for up-to-date installation guides. INT = Interior installation | EXT = Outoor installation | LTC = LTC Mortar adhesive, white or grey | MB = Mason Bond ***** = indoor and outdoor installation





BIANKO

NATURAL STONES

IMPEX | www.impexstones.com

Autumn









Spring



45

SPECIFICATIONS


| PRODUCTS | PER BOX | CORNERS/BOX | HEIGHT | LENGTH | THICKNESS | CORNERS | WEIGHT | ADH | ESIVE | NOTES |
|-----------|---------------------------------------|-------------|---------|---------|--------------|---------|--------------------------------------|------|-------------------|--|
| Autumn | 8 stones 5.42 sq.ft 0.50 m²/box | | | | 3/8" to 3/4" | | 70 boxes/ skid ± 30 lbs/box | INT. | EXT. MB | |
| Avorio | 9 stones 6.1 sq.ft 0.57 m²/box | | | | 3/8" to 1" | | 64 boxes/ skid ± 45 lbs/box | INT. | | Follow manufacturer's instruction according |
| Bianko | 8 stones 5.42 sq.ft 0.50 m²/box | No | 7 1 /0" | 100/47 | | No | 64 boxes/ skid ± 40 lbs/box | LTC | EXT. No | to installation type. Guaranteed with Impex adhesive |
| Charcoal | 7 stones 4.76 sq.ft 0.44 m²/box | corner | 7 1/8" | 13 3/4" | 2/01 - 2/41 | corner | 48 boxes/ skid ± 30 lbs/box | | | products. Charcoal: the use of a sealer is |
| Gibraltar | 9 stones 6.1 sq.ft 0.57 m²/box | _ | | | 3/8" to 3/4" | | varied nbrs/ skid ± 40 lbs/box | INT. | EXT. | recommended for additional protection. |
| Spring | 8 stones 5.42 sq.ft 0.50 m²/box | | | | | | 70 boxes/ skid ± 30 lbs/box | | MB | |

Before installation, **always visit** the documentations section at **www.impexstones.com** for up-to-date installation guides. INT = Interior installation | EXT = Outoor installation | LTC = LTC Mortar adhesive, white or grey | MB = Mason Bond ***** = indoor and outdoor installation










NATURAL STONES EVOLUTION COLLECTION

IMPEX | www.impexstones.com

Orion



Sky





SPECIFICATIONS

| PRODUCTS | PER BOX | CORNERS/BOX | HEIGHT | LENGTH | THICKNESS | CORNERS | WEIGHT | ADH | ESIVE | NOTES |
|----------|--|-------------|--------|--------|--------------|-----------|-----------------------------------|------|-------------------|---|
| Orion | | | | | | | | INT. | | |
| Nova | 24 stones 5.16 sq.ft 0.48 m²/box | No corner | 4" | 7 7/8" | 3/8" to 3/4" | No corner | 60 boxes/ skid ± 35 lbs/box | LTC | EXT. No | Follow manufacturer's instruction according to installation type. Guaranteed with Impex adhesive products. |
| Sky | | | | | | | | INT. | - | products. |

Before installation, **always visit** the documentations section at **www.impexstones.com** for up-to-date installation guides. INT = Interior installation | EXT = Outoor installation | LTC = LTC Mortar adhesive, white or grey | MB = Mason Bond ***** = indoor and outdoor installation

Nova









and the state of the state of the

NATURAL STONES

OUTDOOR COLLECTION 🔆



Nevada



Yellowknife



SPECIFICATIONS

| PRODUCTS | PER BOX | CORNERS/BOX | HEIGHT | LENGTH | THICKNESS | CORNERS | WEIGHT | ADH | ESIVE | NOTES |
|-------------|---------------------------------------|---|--------|---------|-------------------|---|-----------------------------------|-------------|-------------------|---|
| Halifax | | | | | | | | | | |
| Kenora | | Sold | | | | | | | | Follow manufacturer's instruction according to installation type. |
| Nevada | 3 stones 3.55 sq.ft 0.33 m²/box | individually Approximately 1.07 sq.ft | 7 7/8" | 21 5/8" | 3/4" to 1 1/2" | 7 7/8" x 8" and 7 7/8" x 13 3/4" | 36 boxes/ skid ± 49 lbs/box | INT. LTC | EXT. MB | Guaranteed with Impex adhesive products. |
| Savoy | | 8 LI | | | | | | | | Mortar quantity: 20 to 30 sq.ft [.] |
| Yellowknife | | | | | | | | | | |

Before installation, **always visit** the documentations section at **www.impexstones.com** for up-to-date installation guides. INT = Interior installation | EXT = Outoor installation | LTC = LTC Mortar adhesive, white or grey | MB = Mason Bond **#** = indoor and outdoor installation









NATURAL STONES

IMPEX | www.impexstones.com

ALTERNATIVE MASONRY COLLECTION \divideontimes

Brazilia





Delani



Frankfort




NEWMadridNorwayRenaissanceStrasbourgImage: StrasbourgeImage: Strasbo

SPECIFICATIONS

| PRODUCTS | PER SQ.FT. | CORNERS/SQ.FT. | HEIGHT | LENGTH | THICKNESS | CORNERS | WEIGHT | ADH | ESIVE | NOTES |
|-------------|-------------------------|-------------------------------|---------|----------|-----------|---------|-----------|------|-------|---|
| Brazilia | | | | | | | | | | |
| Bahamas | | | | | | | | | | |
| Delani | - | | | | | | | | | Follow manufacturer's instruction according to installation type. |
| Frankfort | Stones/box: Random | 1 corner covers an average | 2 to 8" | 6 to 18" | 1" to 2" | Random | ± 11 lbs/ | INT. | EXT. | Guaranteed with Impex adhesive products. |
| Madrid | Sold per square foot | of 0.6 sq.ft | 2 10 0 | 01010 | 1 10 2 | Random | sq.ft | LTC | MB | One bag of mortar adhesive covers 25 to 35 sq.ft depending on |
| Norway | _ | | | | | | | | | the width of the joints. Calculate a 10% loss in the surface calculation. |
| Renaissance | | | | | | | | | | |
| Strasbourg | | | | | | | | | | |

Before installation, **always visit** the documentations section at **www.impexstones.com** for up-to-date installation guides. INT = Interior installation | EXT = Outoor installation | LTC = LTC Mortar adhesive, white or grey | MB = Mason Bond ***** = indoor and outdoor installation



LAMINATED NATURAL STONES

IMPEX | www.impexstones.com

LAMSTONE COLLECTION

It is possible to choose the sheets at the warehouse. Add 15% to the price.

Boston

Jura





Misty

Palacio



Tiffany



Translucent Boston



SPECIFICATIONS



Translucent Fior

Metal

NEW

Translucent Glam




Translucent Victoria



53

PRODUCTS PER BOX HEIGHT LENGTH THICKNESS CORNERS WEIGHT ADHESIVE NOTES Boston Follow manufacturer's instruction according Fior to installation type. Guaranteed with 10 sheets No. 1: No. 1 : Impex adhesive products. Approx. 48" Approx. 24" No. 1: No. 1 : lvory No.2 size: INT. ± 7.75 sq.ft/ (60 cm) (120 cm) Shipped on a special skid Jura sheet AC 0055 No. 2 : 8'x4'. Will be added on the No. 2 : No. 2 : invoice. See price list. Approx. 40" Metal No. 2 : Approx. EXT. 6 lbs 2-4 mm No corner ± 21.53 sq.ft/ . 80" No Important: (100 cm) Misty sheet (200 cm) This product cannot be installed near an Palacio intense heat source. Tiffany See your fireplace specifications. No wood fireplace. Translucent Boston Approx. Approx. To install in a shower, Please inquire Translucent Fior ± 21.53 sq.ft/ 40" 80" 6 lbs with your representative refer to the waterproof Translucent Glam sheet (100 cm) (200 cm) membrane manufacturer. Translucent Victoria

Before installation, **always visit** the documentations section at **www.impexstones.com** for up-to-date installation guides AC0055 = AC0055 adhesive.



WALL PANELS


WALL PANEL KIT COLLECTION

EASY TO INSTALL IN LESS THAN 10 MINUTES

All the necessary equipment is in the box (screw and template)! *Tiles covered with commercial fabrics.*



Antique Bronze



Ebony Black

SPECIFICATIONS



IMPEX | www.impexstones.com

Sumptuous Grey




Pure Cream

55

PRODUCTS PER BOX CORNERS/BOX HEIGHT LENGTH THICKNESS CORNERS WEIGHT ADHESIVE NOTES Antique Bronze Follow manufacturer's instruction according INT. to installation type. 27 boxes/ skid* Sumptuous Screw Grey and 4 panels Guaranteed with No No EXT. . 10.70 sq.ft 12" 32" 1 1/4" Impex adhesive template ± 20 lbs/ corner corner No 1.15 m²/box provided products. Ebony box Black in the *Can vary Installation : box. Screw and template provided in the box. Pure Cream

Before installation, **always visit** the documentations section at **www.impexstones.com** for up-to-date installation guides.



METAL TILES


IMPEX | www.impexstones.com



SPECIFICATIONS

| PRODUCTS | PER BOX | CORNERS/BOX | HEIGHT | LENGTH | THICKNESS | CORNERS | WEIGHT | ADH | ESIVE | NOTES |
|----------|---------------------|--------------|---------|---------|-----------|--------------|---------------|---------------------------|-------------------|---|
| Orbit | Sold by the tile | No corner | 23 3/4" | 23 3/4" | 1/32" | No corner | ± 1 lbs/sq.ft | INT. AC 0055 | EXT. No | Follow manufacturer's instruction according to installation type. Guaranteed with Impex adhesive products. Significant variation in rust tints. Do not install near the heat sources or humid environment. |

Before installation, **always visit** the documentations section at **www.impexstones.com** for up-to-date installation guides AC0055 = AC0055 adhesive







BRICK VENEER

BRICK VENEER COLLECTION


Indoor installation only.



Devon








SPECIFICATIONS

| PRODUCTS | PER BOX | CORNERS/BOX | HEIGHT | LENGTH | THICKNESS | CORNERS | WEIGHT | ADH | ESIVE | NOTES |
|-----------|-------------------------|--|--------|--------|--------------|---------------------------------|-----------------------------------|------|-------------------|---|
| Africa | | «L» Shape 9.0 lin.ft (4.8 sq.ft)/box | 2 1/2" | 7 1/2" | 1/2" | 5 3/4"x2" | 44 boxes/ skid ± 35 lbs/box | INT. | | Follow manufacturer's instruction according |
| Albinos | | No corner | 2 1/4" | 8" | 3/8" | No corner | 45 boxes/ skid ± 30 lbs/box | INT. | | Guaranteed with Impex adhesive |
| Avalanche | 10.76 sq.ft 1 m²/box | «L» Shape 9.0 lin.ft (4.8 sq.ft)/box | 2 1/2" | 7 1/2" | 1/2" | 5 3/4"x2" | 44 boxes/ skid ± 35 lbs/box | LTC | EXT. No | products. Suggested grout color: Africa: cream; |
| Devon | | No corner | 2 3/8" | 7 3/8" | 1/2" to 3/4" | No corner | 44 boxes/ skid ± 40 lbs/box | INT. | | Albinos: white; Avalanche: white; Devon: grey; Kingston: grey. |
| Kingston | | «L» Shape 9.0 lin.ft (4.8 sq.ft)/box | 2 1/2" | 7 1/2" | 1/2" | 6 1/2"x2" and 2 1/2"x1/2" | 44 boxes/ skid ± 35 lbs/box | LTC | | 1-1-6 mortar coverage: 45 to 50 sq.ft |

Before installation, **always visit** the documentations section at **www.impexstones.com** for up-to-date installation guides. INT = Interior installation | EXT = Outdoor installation | LTC = LTC Mortar adhesive, white or grey | MB = Mason Bond www.impexstones.com



BRICK VENEER

BRICK VENEER COLLECTION

Indoor installation only

Manchester



Clay brick

St-Charles



Nocturn

Old Montreal



Old Bank

www.impexstones.com




Old Quebec



SPECIFICATIONS

| PRODUCTS | PER BOX | CORNERS/BOX | HEIGHT | LENGTH | THICKNESS | CORNERS | WEIGHT | ADHE | SIVE | NOTES |
|-----------------|-------------|-------------------------------|------------------|--------|--------------|---------------------------------|-----------------------------------|------|------|--|
| Manchester | 10.76 sq.ft | No corner | 2 3/8" | 7 3/8" | 1/2" to 3/4" | No | 44 boxes/ skid ± 40 lbs/box | | | Follow manufacturer's instruction according |
| Nocturn | 1 m²/box | No corner | 2 1/4" | 8" | 1/2" | corner | 45 boxes/ skid ± 30 lbs/box | | | to installation type. Guaranteed with Impex adhesive |
| Old Bank | 7.5 sq.ft | «L» Shape 4.25 lin.ft | ⊃ 1 / <i>4</i> " | 9 1/4" | 3/4" to 1" | Size may vary 8 1/2" x | 24 or 60 boxes/skid | INT. | EXT. | products. Suggested grout color: Grey. |
| St-Charles | 0.7 m²/box | (3.72 sq.ft)/box | 2 1/4" | 91/4 | 5/4 10 1 | 2 1/4" and 2 1/4" x 1" | ± 45 lbs/box | | No | 1-1-6 mortar coverage: 45 to 50 sq.ft Old clay bricks could |
| Old Montreal | 10.76 sq.ft | «L» Shape | 2 1/2" | 7 1/2" | 1 /01 | 5 3/4"x2" | 44 boxes/ skid | | | break in the box. Use broken pieces in your wall design to add |
| Old Quebec | 1 m²/box | 9.0 lin.ft (4.8 sq.ft)/box | 2 1/2" | 8 3/4" | - 1/2" | 6 1/2"x2" and 2 1/2"x1/2" | ± 35 lbs/box | | | realism and authenticity. |

Before installation, **always visit** the documentations section at **www.impexstones.com** for up-to-date installation guides. INT = Interior installation | EXT = Outdoor installation | LTC = LTC Mortar adhesive, white or grey | MB = Mason Bond



STONE VENEER

STONE VENEER COLLECTION

London





Liverpool




Beige Ridge



SPECIFICATIONS

| PRODUCTS | PER BOX | CORNERS/BOX | HEIGHT | LENGTH | THICKNESS | CORNERS | WEIGHT | ADHE | SIVE | NOTES |
|----------------|--|---|--------|------------------------------|--------------------------|--|-----------------------------------|-------------|-------------------|---|
| Dublin | 21 stones (7 of each size) | No corner | | 19 3/4" 11 7/8" | 3/7" to 2" 3/4" to 2" | No | 24 boxes/ skid | INT. | | |
| Liverpool | 7.5 sq.ft 0.7 m²/box | | 417 | 8" | 3/4" to 2" | corner | ± 58 lbs/box | LTC | | Follow manufacturer's instruction according |
| London | 24 stones (8 of each size) 8.6 sq.ft 0.8 m²/box | 32 corners 2 sizes of «L» shape corners 10 lin.ft (7.5 sq.ft)/box | 4" | 19 3/4" 11 7/8" 7 7/8" | 1" to 2" | 9 1/4" x 5 1/2" and 1 3/8" x 1" | 24 boxes/ skid ± 70 lbs/box | INT. | EXT. No | to installation type. Guaranteed with Impex adhesive products. |
| Beige Ridge | 22 stones Random size | 26 corners «L» shape corners | 2" to | 5" to 17 | 3/4" to | 3 1/2" to 9" x 2" to 6 5/8" and | 20 boxes/ skid | INT. LTC | | Beige and White Ridge: Can be installed with or without joints. |
| White Ridge | 8 sq.ft 0.74 m²/box | 7.4 lin.ft (5.61 sq.ft)/box | 6 5/8" | 1/2" | 1 1/2" | 3 1/2" to 7 7/8" x 2" to 6 5/8" | ± 68 lbs/box | INT. LTC | | |

Before installation, **always visit** the documentations section at **www.impexstones.com** for up-to-date installation guides. INT = Interior installation | EXT = Outdoor installation | LTC = LTC Mortar adhesive, white or grey | MB = Mason Bond 03



TRINITY





CONCRETE PRODUCTS

CONCRETE COLLECTION

Custom-made concrete available for this collection.

Galaxy



Also

finishes.



IMPEX | www.impexstones.com

Trinity



SPECIFICATIONS

| PRODUCTS | PER BOX | CORNERS/BOX | HEIGHT | LENGTH | THICKNESS | CORNERS | WEIGHT | ADH | ESIVE | NOTES |
|----------|------------------------------------|-------------|--------|--------|-----------|---------|-----------------------------------|------|-------|--|
| Galaxy | 2 tiles 8 sq.ft | | 24" | 24" | 2/3" | | 20 boxes/ skid | | | Follow manufacturer's instruction according to installation type. Guaranteed with |
| Luna | 0.74 m²/box | No | 24 | 24 | 2/5 | No | ± 53 lbs/box | INT. | EXT. | Impex adhesive products. |
| Luna | | corner | | | | corner | | LTC | No | Non-rectified product, tolerance ± 1/8". |
| Trinity | 2 panels 8 sq.ft 0.74 m²/box | | 18" | 32" | 3/4" | | 37 boxes/ skid ± 45 lbs/box | | | Luna, Galaxy and Trinity: Can be installed with or without joints. |

Before installation, **always visit** the documentations section at **www.impexstones.com** for up-to-date installation guides. INT = Interior installation | EXT = Outdoor installation | LTC = LTC Mortar adhesive, white or grey | MB = Mason Bond





CONCRETE PRODUCTS

CONCRETE PLANKS COLLECTION

Custom-made planks available for this collection

Cartier



Champlain

IMPEX | www.impexstones.com



Dunham




White Vivaldi



SPECIFICATIONS

| PRODUCTS | PER BOX | CORNERS/BOX | HEIGHT | LENGTH | THICKNESS | CORNERS | WEIGHT | ADHE | SIVE | NOTES |
|---------------|--|-------------|--------|---------|-------------------|---------|---------------------------------------|-----------------------------|------|--|
| Cartier | | | | | | | | INT. | | Follow manufacturer's instruction according to installation type. |
| Champlain | 6 planks 10.65 sq.ft 0.99 m²/box | | 7 7/8" | 31 5/8" | 3/4" | | 24 boxes/ skid ± 65 lbs/ box | LTC | | Guaranteed with Impex adhesive products. |
| Dunham | | No | | | | No | DOX | INT. LTC | EXT. | Non-rectified product. Tolerance ± 1/8". |
| White Vivaldi | 6 planks 9 sq.ft 0.83 m²/box | - corner | 6" | 36" | 3/4 and 1 1/4" | Corner | 20 boxes/ skid ± 65 lbs/ box | INT. Sika Bond | - No | Vivaldi: This product can be customized with any color and size. Thickness can vary. No return on this product. Using a sealer will help protect this product. |

Before installation, **always visit** the documentations section at **www.impexstones.com** for up-to-date installation guides. INT = Interior installation | EXT = Outdoor installation | LTC = LTC Mortar adhesive, white or grey | Sika Bond = Sika Bond adhesive



WOOD SIDING

3D WOOD COLLECTION

Copper



Pearl





Lounge Chrome




Molding



SPECIFICATIONS

| PRODUCTS | PER BOX | CORNERS/BOX | HEIGHT | LENGTH | THICKNESS | CORNERS | WEIGHT | ADH | ESIVE | NOTES | |
|--|---|-------------|---|-------------------------|----------------------|---|-------------------|-----|-------|--|---|
| Copper | 8 planks 17.68 sq.ft/box 1.7 m²/box | | 6 3/4" | 47" | 1/2" to 3/4" | | | | | Follow manufacturer's instruction according to installation type. Guaranteed with Impex adhesive | |
| Lounge Camel and Lounge Chrome | 8 planks in 3 thicknesses 17.6 sq.ft 1.64 m²/box | No | 6 3/4" | 46 1/2" | 1/2", 3/4" and 1" | No | 36 boxes/ skid | / | EXT. | products. Installation: Sika Bond and finishing nails. Leave the wood 24 to 48h in the room where | |
| Pearl | 8 planks 17.68 sq.ft/box 1.7 m²/box | corner | 6 3/4" 47" 1/2" to 3/4" corner ± 25 lbs/ box Yes | corner ± 25 lbs/ box | No | it will be installed. Moldings and touch-up kits available. Moldings are shipped in a special tube. 1 tube holds up to 4 moldings of 8 lin.ft | | | | | |
| Silver | 8 planks 17.68 sq.ft/box 1.7 m²/box | | 6 3/4" | 47" | 1/2" to 3/4" | | | | | | Lounge Chrome and Lounge Camel: The molding does not fit with 1" thick planks. |

Before installation, **always visit** the documentations section at **www.impexstones.com** for up-to-date installation guides. INT = Interior installation | EXT = Outdoor installation.



WOOD SIDING

Lattö Double White





Lattö Lattë

Lattö Terrö





SPECIFICATIONS

| PRODUCTS | PER BOX | BM COLOR* | HEIGHT | LENGTH | THICKNESS | CORNERS | WEIGHT | ADH | ESIVE | NOTES |
|-----------------------|---|---------------------------------|--------|--------|-----------|--------------|---------------------------------------|--------------------|-------------------|---|
| Lattö Double White | | OC-65 Chantilly Lace | | | | | | | | Follow manufacturer's |
| Lattö Ebony | | HC-190 Black | | | | | | | | instruction according to installation type. Guaranteed with Impex adhesive products. |
| Lattö Lattë | 6 planks 30 sq.ft/box 2.79 m²/box | 993-Beachcomber Matte Finish | 7 1/2" | 96" | 1 1/4"" | No corner | 30 boxes/ skid ± 51 lbs/ box | INT. Yes | EXT. No | * If you need to do any touch-up: All Benjamin Moores offer a small size they call a 236 ml "Test Bottle" for touch-ups |
| Lattö Natural | | Aucune | | | | | | | | Installation: Sika Bond and finishing nails. Leave the wood 24 to 48h in the room wher |
| Lattö Terrö | | 2108-30 Brown Horse | | | | | | | | it will be installed. |

Before installation, **always visit** the documentations section at **www.impexstones.com** for up-to-date installation guides. INT = Interior installation | EXT = Outdoor installation | BM = Benjamin Moores 71

ADHESIVE PRODUCTS

RECOMMENDATIONS FOR THE INSTALLATION OF IMPEX PRODUCTS

| | BACKING | ADHESIVE | FEATURES |
|---|--|---|--|
| | | LTC Indoor only | The drywall must be painted and scratched. |
| | Drywall Follow the recommendations of the National Building Code | Sika Bond* Follow the recommendations of the National Building Code *Varning: May stain marble stone or porous stone. Do tests before using this adhesive. | The National Building Code recommends using a wire mesh. 3/8 trowel with double sticking except for Outdoor Collection (1/2 with double sticking) |
| STONES (DOUBLE STICKING) | Lightweight Cement Follow the recommendations of the National Building Code | LTC Indoor only Mason Bond Outdoor | The joints must be finished with fiberglass tape and mortar. Using a wire mesh is recommended according to the National Building Code. Mandatory for outdoor installation 3/8 trowel with double sticking except for Outdoor Collection (1/2 with double sticking) |
| | Wire Mesh Follow the recommendations of the National Building Code | LTC Indoor only Mason Bond Outdoor | Must be filled with mortar and let dry 24 hours before installation. 3/8 trowel with double sticking except for Outdoor Collection (1/2 with double sticking) |
| | Drywall Follow the recommendations of the National Building Code | LTC Indoor only Sika Bond adhesive For Vivaldi only | The drywall must be painted and scratched. The National Building Code recommends using a wire mesh. ½ trowel with double sticking. |
| CONCRETE PRODUCTS (DOUBLE STICKING) | Lightweight Cement Follow the recommendations of the National Building Code | LTC Indoor only Sika Bond adhesive For Vivaldi only | The joints must be finished with fiberglass tape and mortar. Using a wire mesh is recommended. ½ trowel with double sticking. |
| | Wire Mesh Follow the recommendations of the National Building Code | LTC Indoor only Sika Bond adhesive For Vivaldi only | Must be filled with mortar and let dry 24 hours before installation. ½ trowel with double sticking. |
| WOOD PRODUCTS | All wall surfaces | Sika Bond adhesive Finishing nails | Touch-up kits available for wood products. |
| LAMSTONE (DOUBLE STICKING) | All wall surfaces Not on plywood or wood panels. | DURA PRO AC0055 Cannot be installed near a wood fireplace or near a direct intense heat source. | Double sticking. V 3/16 trowel on the wall and straight trowel on the back of the product. |
| DECORATIVE BRICKS (DOUBLE STICKING) | Drywall Follow the recommendations of the National Building Code | LTC Indoor only Sika Bond Follow the recommendations of the National Building Code. | The drywall must be painted and scratched. Straight trowel with double sticking. |
| METAL | All wall surfaces | AC0055 adhesive Simple sticking on the back of the tile. | Apply the adhesive on the back of the tile with a 3/16 V-shaped trowel. |

ACCESSORIES

IMPEX | www.impexstones.com

ADHESIVES

| DESCRIPTION | ESTIMATED COVERING | FORMAT | COMMENTS |
|--|---|---------|--|
| Mortar cone | N/A | N/A | To facilitate the installation of joints. |
| White King Mortar Cream King Mortar Grey King Mortar Black King Mortar Type N - 116 | ± 50 sq.ft for brick veneer joints ± 20 sq.ft to 30 sq.ft for masonry joints | 30 kg | For joints |
| LTC Mortar Adhesive | ± 40 to 50 sq.ft Outdoor stones: ± 20 to 30 sq.ft | 22.7 kg | Available in grey or white for indoor installation. |
| Mason Bond 400 | ason Bond 400 ± 20 to 30 sq.ft | | Follow manufacturer's instruction according to installation type. Light cement panel or galvanized mesh for other surfaces. Outdoor installation only. |
| Sika Bond | ± 5 sq.ft | 300 ml | Good adhesion on most surfaces. |
| | ± 16 sq.ft with double sticking | 950 ml | - For Metal tiles and Lamstone sheets. |
| Dura Pro AC0055 | ± 70 sq.ft with double sticking | 3.78 L | For Metal files and Lamstone sheets. |





LTC MORTAR ADHESIVE

MORTAR CONE

SEAL ERS

| SEALERS | | | |
|---------------------------------|---|--------|--|
| DESCRIPTION | ESTIMATED COVERING | FORMAT | COMMENTS |
| Cement Grout Residue remover | Variable depending on the concentration used and the state of the surface to clean. | 946 ml | All Impex products, excluding marble and limestone. |
| Color Enhancer | Between 75 sq.ft and 100 sq.ft | 500 ml | Bricks, natural stones, decorative stones and planks, quartzite. |
| Natural Finish - sealer | Between 75 sq.ft and 100 sq.ft | 500 ml | Bricks, natural stones, decorative stones and planks, quartzite. |
| High Gloss Finish - sealer | Between 75 sq.ft and 100 sq.ft | 500 ml | Bricks, natural stones, decorative stones and planks, quartzite. |
| Molding Touch-Up kit | N/A | 250 ml | 8 available colors. |

MASON BOND 400

*Technical sheets available at www.impexstones.com.







KING MORTAR



DURAPRO'

DURAPRO

DURAPRO AC0055

CEMENT GROUT RESIDUE REMOVER

COLOR ENHANCER

NATURAL FINISH

HIGH GLOSS FINISH

SIKA BOND

<page-header>

THE IMPEX SHOP IS ONLINE!

ONLY AVAILABLE FOR IMPEX RETAILERS!

Login by clicking on CONNECT HERE on top right of the page. If you have forgotten your login information, no problem! Contact customer service at admin@impexstones.com or 450-973-1732, it will be a pleasure to help you.

After logging in, you will be able to:

- Easily access product specifications;
- Order products;
- Access the inventory;
- Apply discount coupons
- Choose the shipping method: by your carrier, by the consumer or other;
- Access current orders;
- Access all your bills;
- Access special sales;
- Make your requests for returns.

The Impex website also provides access to photos, up-to-date installation guides, videos and frequently asked questions.

ACCESS YOUR IMPEX RETAILER ACCOUNT RIGHT NOW: WWW.IMPEXSTONES.COM

INSTALLATION GUIDE

In order to learn as accurately as possible on installation techniques, please visit our website at all times to get access to the latest version of the Installation Guides.

All Installation Guides are available in the Documentation section.

The installer and the buyer have the responsibility to inspect the products prior to the installation.

If the installer doubts the products, the manufacturing or finishing quality and cannot place it in a less conspicuous place, nor eliminate imperfection, he/she should not install it.

Once the products are installed, it shall be considered as having been accepted by the installer and the owner even if the latter is absent at the time of installation.



www.impexstones.com/en/installation



PURCHASING PROTOCOL

ORDER

All orders must be made on the Web site. A confirmation will be sent within minutes after the order. A period of 2 open days is required for the preparation of you order before delivery/pick-up.

BACKORDERS

If products are backordered, it will be mentioned on the order confirmation. If you want to wait to receive all products at the same time, please send an email to customer service at info@impexstones.com.

ORDER CANCELLATION OR MODIFICATION

Please send an email to customer service at info@impexstones.com with your order number and details.

RECEPTION OF MERCHANDISE

Immediate inspection of the merchandise is required before signing the delivery form of your carrier. If items seem to be damaged do not sign the delivery form. Impex will not be responsible for any damage items after the delivery form has been signed. Please confirm the quality of merchandise before giving it to final consumer. Impex will not be responsible for broken merchandise once at consumer address.

PICK-UP AND TRANSPORTATION

Cost of shipping is the responsibility of the client.

Upon request, shipping can be arranged by Impex. 15% administration charge will be added to the invoice.

All handling fees / surcharge coming from the transportation company will be invoiced to the merchant.

For pick-up, please wait for email confirming your order is ready for pick-up before coming to our warehouse.

MERCHANDISE RETURN PROTOCOL

For any return, you must fill the form by clicking the link at the lower right side on the Web site.

Please note that only the customer service department is authorised to process any request for a return. We reserve the right to refuse any returned merchandise that hasn't been pre-approved. Request for a return must be done within 30 days of the invoice date. Return of the merchandise shall be done directly to our warehouse, within 15 days after authorization has been approved. Returns of 2 boxes or less will not be accepted. No return on adhesive products. Return must be done in the original boxes. Boxes must be in perfect condition and complete.

It is the responsibility of the distributor to make sure that any return by one of its customers is done in accordance with the above conditions. All returns will be verified on the arrival. Return must be done in the original boxes. Boxes must be in perfect condition and complete, including the carton box itself. Any merchandise received broken or mixed with stone and corners inside the box, will be refused and no credit will be given. All returns must be returned directly to our warehouse. No returns to the Rosedale warehouses. Transportation charge of

minimum \$65 will be added for returns at Rosedale warehouses plus the 25% restocking fee.

RECEPTION OF MERCHANDISE

Concerning masonry stones, pallets which have been opened for sorting purposes may not be credited according to our assessment of the potential for resale. Ideally, they will be credited with a 50% return shipping fee to cover the handling costs of unpacking, counting and repacking the pallets.

CALCULATION FORM

HELP FORM TO CALCULATE THE NUMBER OF BOXES REQUIRED

NOTE: THIS DOCUMENT IS PROVIDED FOR GUIDANCE ONLY

YOUR PROJECT SIZE

| Number of sides or corners | |
|-----------------------------------|--|
| Height | |
| Width 1 st side | |
| Width 2 nd side | |
| 1 st fireplace opening | |
| 2 nd fireplace opening | |

IF THERE IS A FIREPLACE: DO NOT FORGET TO DEDUCT THE EMPTY SPACE

EXAMPLE OF COVERAGE:

1- HOW TO CALCULATE CORNERS

| | Stone: 5.8 sq.ft/box - Corner: 3 lin.ft/box AND 5.8 sq.ft/bo |
|--|--|
| A - Total linear feet to cover (as per customer design) | A = 16.0 |
| B - Divided by # of lin. ft per box (refer to our technical file) | B = 3.00 |
| C - Requested number of corner boxes | C = 5.33 |
| D - Number of corner boxes to order | D = 6.00 |
| E - Number of sq.ft per boxes (see technical file) | E = 5.8 |
| F - Total of square feet covered by boxes to be ordered | F = 34.8 |

2- HOW TO CALCULATE THE STONES

| A - Total sq.ft to cover | A = 115 |
|---|----------|
| B - Subtract empty spaces in sq.ft | - |
| C - Tot of sq.ft covered by corner boxes | C = 34.8 |
| D - Remaining square feet to cover (sq.ft of design MINUS total sq.ft covered) | D = 80.2 |
| E - Total sq.ft covered per box (see technical file) | E = 5.8 |
| F - Total of boxes needed to cover remaining square feet (D ÷ E) | F = 13.8 |
| G - Number of boxes to buy | G = 14 |

3- PURCHASES TO BE MADE

| Qty of boxes for regular stones (rounded up) | 14.0 |
|--|------|
| Qty of boxes for corner stones (rounded up) | 6.00 |

* Depending on the complexity of the cuts, it is recommended to buy an extra box.

**PLEASE CONTACT US FOR ADDITIONAL ASSISTANCE OR TECHNICAL ISSUES BY PHONE AT 450-973-1732, TOLL FREE AT 1 877-973-1732 OR EMAIL INFO@IMPEXSTONES.COM

SOON... NEW ARRIVALS AT IMPEX!











